

# **CLEARVIEW FOOD SHIELDS**

## **GENERAL INFORMATION**

Project Name:

## **OPTIONS AND ACCESSORIES**

### **GLASS OPTIONS**

- □ 3/8" Tempered Glass Overall Max 66"
- □ 1/2" Tempered Glass Centerline Max 72"

### **INSTALLATION OPTIONS**

- □ Square Glass Clips (Secured to Counter)
- Round Glass Clips (Secured to Counter)
- □ Flush to Counter, Sealed with Silicone
- Custom Clamp (Secured to Counter)

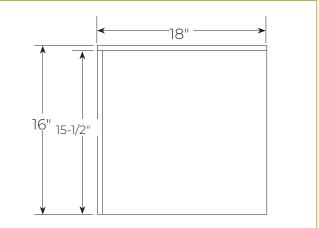
#### **LIGHT AND WARMER OPTIONS**

Light and warmer housings can be installed as stand alone units or mounted to the top glass.

- □ Slimline 2580 Light
- □ Stealth 790 Warmer
- Stealth 705 Light & Warmer Combo Unit
- □ Stealth 500 Heat/Light/Heat Combo Unit

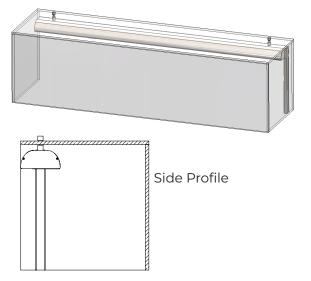
**CV100-3** ClearView Bonded Glass, Full Service w/ Top Shelf



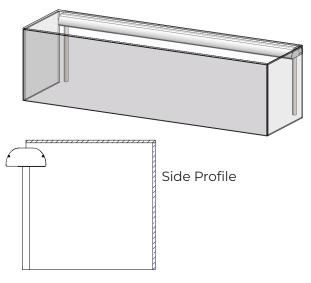


## **INSTALLATION METHODS**

Light & Warmer Glass Mounted Configuration



Light & Warmer Stand Alone Configuration



NSF. 01.25

Approval Drawings Required Specifications subject to change without notice.